Replacement Styli









Adapter Plates and Adapter Plate Extensions

Adapter plates equivalent to Zeiss Vast and MT with active ID chip and individual plate code. Every plate is tested before shipping. Unbeatable price and ships same day.

Adapter plate extensions with or without cube offer integral components to maximize rigidity.







itp Specials: Custom Styli Manufactured to Your Specifications








Whether it is a simple change in length or a more elaborate customization, itpstyli welcomes the opportunity to provide the solution you need.

Best Quality



Peg mounted ruby spheres drilled in-house increase durability and accuracy on spheres up to 10mm in diameter. (Below 0.5mm, drilling is not possible)

Temp-Comp: Constant Length at Varying Temperatures

Temp-Comp thermal stable carbon fiber provides relatively low weight and the greatest temperature stability. When coupled with our unique titanium end cap design, thermal expansion is essentially zero on a 180 mm long extension.

Custom Probe Tooling Solutions

Ask us about custom probe tooling solutions from design to delivery. Titanium holders with your unique angles are coupled with Temp-Comp thermal stable carbon fiber in rigid configurations designed to improve cycle time and measurement accuracy.



Visit us at itpstyli.com



Search by other manufacturer code or use the unique search filters to find what you need. Save your shopping list. View previous orders. And more.

itpstyli, LLC 877-478-9587



Table of Contents

Click on the description to jump to that page.

Thread Size	M6 Faro
itpstyli Information	i
Ruby Sphere	106
Carbide Stem	106
Pointer Styli	106
Adapters	107
Appendix	
Vision Kit	13-14
Temp-Comp Specifications	15-16
Material Specifications	17-21
Design Your Own Styli	22-24
Order Form	25



Welcome to itpstyli

itpstyli is an independent American corporation located in St. Louis Missouri.

itpstyli was created with the sole mission of fulfilling the needs of CMM, machine tool and gear-measurement professionals throughout North America who are looking for a quick and easy method to find and purchase a diverse range of high quality replacement styli, accessories and custom solutions, at lower cost.



Customer Service

The itpstyli customer service promise is simple: Provide customers a friendly, easy, accurate and knowledge-based method of selecting products.

Next day delivery is available when ordered by 3:00 PM CST. With over 7,000 items stocked in our centrally located warehouse we are likely to have what you need in your hands the next day.

In-house CMM professionals are prepared to help you with unique challenges you may face.

Customer service is available during normal business hours: 8 a.m. to 5 p.m. Central Time.

Custom Solutions



Do you need creative solutions for finding the proper stylus for your specific application? itpstyli has experienced CMM operators available to answer your technical questions or to help design the custom stylus needed for your application. Basic "specials" can ship within 72 hours from receipt.



Unconditional Guarantee

Be assured; if you are not happy with our service or product, we will fix the problem to your satisfaction or provide a full refund.

Credit Terms



We accept all major credit cards. We will also accept purchase orders with Net 30 day terms. New customers with business entity addresses in the continental US can place orders up to \$600 credit limit. Credit references may be required at our discretion.



www.itpstyli.com

For those who prefer the convenience of e-commerce, itpstyli hosts a world-class Web site that provides several methods to search, find, and purchase the most appropriate stylus or accessory for your application around the clock. You can order and purchase online or easily generate a fax or purchase order to be sent at your convenience.

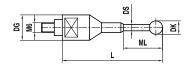
itpstyli LLc 1265 Research Blvd. St. Louis, MO 63132

Toll free: 877-478-9587 Fax: 314-432-3107

sales@itpstyli.com www.itpstyli.com

M6 Faro Arm Straight Styli Carbide

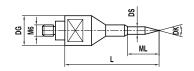




Ball Range	TN: 175 – O: 22600
1 6 25 4 mm	

1.6-25.4 mr	111					
DK	Inch	L	DS1 DS	Base/Stem Material	Price \$USD	Part Number
1.58	1/16"	47.0	1.0	Stainless steel / Carbide	75.00	TH M6 H16 16 047
3.0	-	49.0	2.0	Stainless steel / Carbide	162.00	TH M6 R30 16 049
3.0	-	49.0	2.0	Stainless steel / Carbide	139.00	TH M6 Z30 16 049
3.175	1/8″	49.0	2.0	Stainless steel / Carbide	125.00	TH M6 Z08 16 049
3.175	1/8″	49.0	2.0	Stainless steel / Carbide	76.00	TH M6 R08 16 049
3.175	1/8″	49.0	2.0	Stainless steel / Carbide	75.00	TH M6 D08 16 049
3.175	1/8″	100.0	2.0	Stainless steel / Carbide	83.00	TH M6 H08 16 100
3.175	1/8″	100.0	2.0	Stainless steel / Carbide	97.00	TH M6 D08 16 100
6.35	1/4"	49.0	2.0	Stainless steel / Carbide	119.00	TH M6 Z04 16 049
6.35	1/4"	49.0	2.0	Stainless steel / Carbide	80.00	TH M6 R04 16 049
6.35	1/4"	49.0	2.0	Stainless steel / Carbide	80.00	TH M6 D04 16 049
6.35	1/4"	100.0	3.5	Stainless steel / Carbide	85.00	TH M6 H04 16 100
6.0	-	49.0	2.0	Stainless steel / Carbide	149.00	TH M6 Z60 16 049
6.0	-	49.0	2.0	Stainless steel / Carbide	79.00	TH M6 R60 16 049
7.93	5/16"	49.0	3.5	Stainless steel / Carbide	136.00	TH M6 H516 16 049
8.0	-	49.0	3.5	Stainless steel / Carbide	109.00	TH M6 R80 16 049
10.0	-	49.0	3.5	Stainless steel / Carbide	111.00	TH M6 R100 16 049
12.0	-	59.0	3.5	Stainless steel / Carbide	86.00	TH M6 R120 16 059
12.69	1/2"	59.0	3.5	Stainless steel / Carbide	88.00	TH M6 H02 16 059
16.0	-	59.0	3.5	Stainless steel / Carbide	121.00	TH M6 H160 16 059
18.0	-	59.0	3.5	Stainless steel / Carbide	111.00	TH M6 H180 16 059
20.0	-	59.0	3.5	Stainless steel / Carbide	121.00	TH M6 H200 16 059
25.4	1"	69.0	3.5	Stainless steel / Carbide	98.00	TH M6 H10 16 069

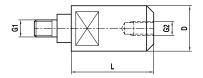
M6 Faro Arm Pointer Styli Carbide



30° Pointer TN: 217 – O: 2270

DG D	L	Stem Base/Tip Material	Price \$USD	Part Number
16.0	47.0	Stainless steel / Carbide	74.00	IH M6 030 16 047

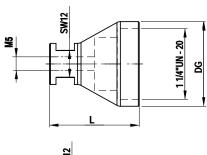


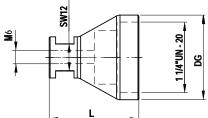


Adapter M6 to M5,M4,M3 & M2 TN: 176 - O: 22800

DG D	L	G1 G2	Material	Price \$USD	Part Number
16.0	29.0	M6 / M5	Stainless steel	40.00	RI M6 500 16 029
16.0	29.0	M6 / M4	Stainless steel	40.00	RI M6 400 16 029
16.0	29.0	M6 / M3	Stainless steel	40.00	RI M6 300 16 029
16.0	29.0	M6 / M2	Stainless steel	40.00	RI M6 200 16 029

M6 Faro Arm Adapters Stainless Steel





Adapter for Faro Platinum/Gold

TN: 416 - O: 22850

i latillarii, oola					
DG	L	G1	Body Material	Price	Part Number
D		G2		\$USD	
38.0	39.0	1.25′/M5	Stainless Steel	76.00	RI UN 11/4 M5 38 039
38.0	39.0	1.25′/M6	Stainless Steel	76.00	RI UN 11/4 M6 38 039



Vision Fixturing Systems

High quality components, affordable costs, effective solutions

Why purchase an





Vision Fixture System?

- Simplify multiple part inspections
- Improved location and orientation accuracy
- Transfer fixturing set-up information to other operators with grid identification
- Faster setup and cycle time
- Improved measurement repeatability
- Ideal for Quality Certification Processes
- Can be used with literally any vision or multi-sensor machine
- Best value available
- Same-day shipping available
- Pre-configured kits make it easy to start
- All parts available as individual items with no minimum orders









Acrylic Plates

- VP 150 6 x 6 in. (152x152 mm) \$225.00
- VP 200 HFC 8 x 8 in. (203x203 mm) \$335.00
- VP 500 HFC 18 x 20 in. (457x508 mm) \$415.00



Pre-Configured Vision Fixture Kits

Qual	Quantities Included per Kit				
	<u>Kit 150</u>	<u>Kit 200</u>	<u>Kit 500</u>		
Acrylic Plate	1, 6 x 6in.	1, 8 x 8in.	1, 18 x 20in.		
Hole Free Center*	(152 x 152 mm)	(203 x 203 mm)	(457 x 508 mm)		
Spring Clamp (two sizes)	(3 of each) 6 Total	(5 of each) 10 Total	(7 of each) 14 Total		
Spring Post (two sizes)	(3 of each) 6 Total	(5 of each) 10 Total	(7 of each) 14 Total		
Extension (three sizes)	(3 of each) 9 Total	(5 of each) 15 Total	(7 of each) 21 Total		
Adjustable Extension (two sizes)	(1 of each) 2 Total	(2 of each) 4 Total	(3 of each) 6 Total		
Locator Pin (three sizes)	(4 ea, 2 sizes) 8 Total	(5 of each) 15 Total	(7 of each) 21 Total		
Radius Locator	4 Total	5 Total	7 Total		
Adjustable Base (two sizes)	1 small	(2 sm, 1 lg) 3 Total	(3 sm, 3 lg) 6 Total		
Corner Bracket	1 Total	1 Total	1 Total		
Plate Locator Kit	1 small	1 small	1 large		
Organizer Box	1 small	1 large	1 large		
Total Pieces	40 pcs.	65 pcs.	93 pcs.		
Price US\$ (+ ship)	\$860	\$1,275	\$1,750		

9

Extension

Accepts locator pin, other extensions, and radius locator. Three (3) lengths (L) available.

#S VT M4 000 10 010, L 10mm, \$11.00 #S VT M4 000 10 020, L 20mm, \$12.00 #S VT M4 000 10 215, L 25mm, \$13.00



Corner Bracket

Quick and easy work piece positioning while maintaining clear edge view.
73.0 mm x 73 mm, Contains two M4 thumb screws.

S WS 000 73 19 073, 73 mm, \$40.00

Can be purchased by individual item or by the preconfigured kit



Spring Clamp

Slips over spring post for variable clamping of work-piece.

S SH 025 - Small – 25 mm Length - \$9.00 S SH 055 - Large – 50 mm Length - \$10.00



Spring Post

Used with spring clamp to hold down work-piece. Two (2) lengths (L) available.

S HT M4 000 80 025, L 25 mm, \$13.00 # S HT M4 000 80 050, L 50 mm, \$14.00



Locator Pin

Work-piece rests against pin in a stand-off position. Three (3) lengths (L) available.

S HT M4 000 10 005, L 5 mm, \$13.00 # S HT M4 000 10 010, L 10 mm, \$14.00 # S HT M4 000 10 025, L 20 mm, \$15.00



Radius Locator

Use with base plate or extensions to locate irregular or radius workl-pieces.

S HK M4 100 10 007, 5 mm Radius, \$10.00



Adjustable Extension

Provides variable height adjustment.

S VI M4 000 10 022 Adjusts from 22 to 30 mm, \$35.00

S VI M4 000 10 035 Adjusts from 35 to 50 mm, \$38.00



Adjustable Base

Locate all tooling outside of the M4 plate gride to obtain more location flexiblilty. Two (2) lengths (L) available.

S VS AB M4 010 040, L 40 mm, \$26.00 # S VS AB M4 010 060, L 60 mm, \$29.00



Plate Locator Kit

Secures acrylic plate to table top. Two (2) Kits available: Large and Small. Includes three (3) sets of: Plate, clamp, M6 and M4 thumb screws.

VLP-Kit SM 150-200, 12 pcs, Small \$160.00 VLP-Kit LG 500, 12 pcs, Large \$160.00

Appendix 14



TEMP-COMP

Constant Length at Varying Temperatures

Coordinate Measuring Machines are being introduced directly to the production area, thus reducing and eliminating delays in obtaining corrective values for production machines and making process control more efficient.

However, in order to obtain maximum performance in shop floor measurements, several challenging requirements must be met:

- → Minimize thermal expansion to preserve accuracy, especially at high temperature gradients on the manufacturing floor.
- → High mechanical rigidity, which has a decisive influence on the accuracy of the measurement
- ↔ Low weight, enabling usage of long stylus combinations.

itpstyli manufacturers a new generation of carbon fiber **styli** and **extensions** to help obtain accurate measurement in your production area. Engineered to meet the harsh environments of space and aviation, **TEMP-COMP** addresses the thermal expansion, rigidity, and low weight requirements needed to obtain accurate measurements.

Initially developed for aerospace applications, unique carbon fiber materials are used in **TEMP-COMP** styli and extensions. These carbon fibers are coiled at high density, in several layers and directions, which allows for exceptionally high bending and torsion rigidity.

Most importantly, this technology provides a consistent thermal expansion coefficient.

TEMP-COMP products combine **titanium** fittings and a proprietary manufacturing technology that produces a thermally stable and rigid component unmatched in the CMM metrology market.

The following performance data (as illustrated in Table 1) highlights the unique **TEMP-COMP** advantages:

- An E-module of approximately 450 Gpa (Giga-pascal). Compare this to a normal rate of 250 Gpa on other carbon fiber extensions.
- Extremely low thermal expansion coefficients.
- Linear expansion of 0.00002 mm per degree Kelvin with an extension of 200 mm.
- Linear expansion of + 0.000118 with an extension of 100 mm per degree Kelvin



Table 1: Coefficients of Thermal Expansion for TEMP-COMP Extensions and Styli

Extensions Special carbon fiber body, titanium fittings	22.1 20.1		
Diameter (D, mm)	Length (L, mm)	Thermal Expansion Coefficient (mm/1°K)	
11	100	0.000148	
11	120	0.000124	
11	150	0.000088	
11	200	0.000028	
20	100	0.000118	
20	150	0.000058	
20	180	0.000002	
20	200	-0.000002	
Styli Special carbon fiber stem, titanium fittings	8 2 0		
Stem Diameter	Length	Thermal Expansion	
DS (mm)	L (mm)	Coefficient (mm/1°K)	
2	33	0.000057	
2	58	0.000015	
3	53	0.000030	
3.5	53	0.000015	
3.5	75	-0.000003	
4	103	-0.000012	
6	100	-0.000038	



CHOOSE THE MOST SUITABLE MATERIAL FOR YOUR APPLICATION

BEST	Recommended choice (best available)
OK	Acceptable alternative (not ideal)
NO	Not recommended (or not applicable)

THREADED BASE MATERIAL

Thread	STAINLESS STEEL	TITANIUM	ALUMINUM	
M2 M3 M4 M6	BEST	ОК	NO	
M5	ОК	BEST	NO	

BALL MATERIAL

Application	RUBY	SILICON NITRIDE	CARBIDE	ZYRCONIA
Point-to-Point measurements on all materials	BEST	ОК	NO	ОК
Scanning on ALUMINUM parts	OK (frequent cleaning required)	BEST	NO	ОК
Scanning on CAST IRON	OK (rapid wear)	ОК	NO	BEST
Portable CMMs	BEST	NO	NO	ОК



STEM or EXTENSION

Application	STAINLESS STEEL	HIGH GRADE STAINLESS STEEL	CARBIDE TUBULAR STEM	CARBIDE FULL STEM	CERAMIC	CARBON FIBER
Point to Point (L < 80)	BEST	ОК	OK	ОК	ОК	OK
Scanning with high stiffness	NO	BEST	ОК	ОК	ОК	NO
Small ball diameters (Ø < 1 mm)	NO	NO	NO	BEST	NO	NO
Reduced weight	NO	NO	NO	NO	OK	BEST
Reduced weight + high stiffness	NO	ОК	BEST	ОК	ОК	NO
Long stylus (L > 150 mm) Ø ball > 4 mm MAX. STIFFNESS	NO	NO	BEST	NO	ОК	NO
Long stylus (L > 150 mm) Ø ball < 4 mm MAX. STIFFNESS	NO	NO	NO	BEST	ОК	NO
Anticrash	NO	NO	NO	NO	BEST	NO

STEM AND BASE MATERIAL TECHNICAL SPECIFICATIONS

	MATERIAL	HARDNESS	DENSITY
TITANIUM	3.7035 Grade 2	150 Brinell	4.5 g/cm ³
STAINLESS STEEL	1.4035	300 Vickers	7.95 g/cm ³
TUNGSTEN CARBIDE	DK 120	1700 Vickers	15.0 g/cm ³
CERAMIC	Alsint 99.7	9 nach Mohs	3.85 g/cm ³
CARBON FIBER	Bending Strength > 450 GPa CTE (Coefficient of Thermal Expansion) – 0.4x10 ⁻⁶ K ⁻¹		



BALL MATERIAL TECHNICAL SPECIFICATIONS

	RUBY BALLS	CERAMIC BALLS	SILICON NITRIDE BALLS	ZIRCONIA OXIDE BALLS
MATERIAL	Synthetic Ruby Monochrystal Al ₂ O ₃	Aluminum Oxide Polychrystal >99.9 Al ₂ O ₃	Silicon Nitride Polychrystal Sl ₃ N ₄	Zirconia Oxide Polychrystal ZrO ₂
FORM DEVIATION	0.08µm - 0.13µm	0.08µm - 0.13µm	0.08µm - 0.13µm	0.08µm - 0.13µm
DIAMETER DEVIATION	0.08µm - 0.13µm	0.08µm - 0.13µm	0.08µm - 0.13µm	0.08μm - 0.13μm
ROUGHNESS Ra	0.007μm - 0.008μm	0.007µm -0.008µm	0.004μm - 0.005μm	0.007µm -0.008µm
HARDNESS	2400 Vickers	2100 Vickers	1600 Vickers	1200 Vickers
DENSITY	3.99 g/cm ³	3.85 g/cm ³	3.20 g/cm ³	6.05 g/cm ³
THERMAL EXPANSION	5.4•10 ⁻⁶ K ⁻¹	8.0•10 ⁻⁶ K ⁻¹	2.9•10 ⁻⁶ K ⁻¹	10.5•10 ⁻⁶ K ⁻¹
COMPRESSION STRENGTH (MPa)	2100	3800	3000	2000
BENDING STRENGTH	400	470	>1000	700-1100
FRACTURE TOUGHNESS (MN/m ^{3/2})	1	4	>6.5	10



THREADED BASE	BENEFITS	LIMITATIONS
Stainless Steel	 Very good ratio stiffness/weight Low wear Medium-low cost Always used with M2, M3, and M4 threads. Often used with M5 	- Thermal coefficient medium-high
Titanium	- Best ratio stiffness/weight - Lower thermal coefficient - Minimum wear - Used on some M5 styli - Preferable to Ceramic extension body (slightly higher weight, crash-proof, excellent stiffness)	- Higher cost - More difficult machining
STEM / EXTENSION		
Stainless Steel	- Very good ratio stiffness/weight - Reduced cost - Good for diameters over 0.7 mm - Perfect electrical conductivity Stem diameter Max length 0.7 - 1 20 1.5 - 3 40 4 - 6 80	- Under 0.7 mm diameter, the stem bending is not acceptable
High Grade Stainless Steel (used in Aerospace industry) high stiffness	- Base and stem machined from one single steel part (integral) - Higher stiffness - Better ratio stiffness/weight - Ideal for scanning (M5)	- Higher cost - Available only for M5 range
Tungsten Carbide solid stem	- Best stiffness vs. metal stems - Necessary for diameters under 0.7 mm Necessary for balls under 1 mm diameter	Highest density = highest weight for same diameter and length Higher cost vs. stainless steel
Tungsten Carbide tube stem	- Lighter than solid carbide stem for same diameter - Lengths from 50 to 118 mm - Ball size from 5 to 10 mm - Ideal for lengths over 80 mm	- Not available for ball diameters smaller than 5 mm - Higher cost - Available only for M5 - Adhered ball
STEM / EXTENSION		
Standard Carbon Fiber	- Low weight and resistant to crashes - Minimal thermal coefficient - Good for styli over 100 mm lengths with stem size over 6 mm - Ideal for extensions over 200 mm	Lower stiffness vs. ceramic Not to be used for stems under 3 mm diameter Higher cost
	stem length diameter 20 - 40 3 40 - 70 4 75 - 100 8	

CHOOSING THE RIGHT MATERIAL – BENEFITS AND LIMITATIONS			
TEMP-COMP Carbon Fiber (new)	- Best absolute ratio stiffness / weight (E-module > 450 GPa) - The lowest total thermal coefficient (body + base or fittings) due to mutual compensation between metal and fiber parts (negative coefficient of the fiber, positive of the base/fittings) - Used on high-end CMMs used on shop floor stem length diameter 20 - 40 2 40 - 80 3.5 90 - 100 6	- Higher cost than traditional Carbon Fiber - Stem diameters are available in sizes 2 mm and above - Extension diameters are 11 mm and 20 mm only	
Ceramic	- Low weight - Best stiffness for same weight and diameter size - Low thermal coefficient - Good for styli over 100 mm lengths with stem size over 4 mm - Ideal for protection of probe head against crashes (e. g. CNC machining centres) - Adhered balls with stem size over 3.5 mm - Drilled balls for stems under 3.5 mm	- Fragile - Not to be used under 2 mm stem size	
BALL MATERIAL			
Ruby (AL ₂ O ₃ / Cr ₂ O ₃)	- Best ratio features/price - Diamond-like hardness (9 for Ruby, 10 for diamond on Mohs scale) - Very high roundness/roughness features for very small sizes (down to 0.3 mm) - Excellent resistance to wear - Ideal for point to point and scanning on steel parts	- Attracts Aluminum particles for continuous scanning applications (heavy and repeated cleaning procedures) - Available sizes up to 13 mm	
Silicon Nitride (SI ₃ N ₄)	- Smoother surface (lower friction) - Ideal for scanning on Aluminum parts (no build up of material particles)	- Higher cost - Diameters sizes limited (from 1 to 10 mm only as standard, larger diameters are possible under request)	
Tungsten Carbide	- Low weight - Possible to obtain the ball from stem machining - Better shock absorption - Normally used on articulated arms	Surface and dimensional features lower than Ruby rapid loss of dimensional tolerances very low roundness and roughness for ball sizes under 1 mm diameter	
Zirconium Oxide (Zr O ₂)	Very good surface features (comparable to Ruby) Ideal for scanning on Cast Iron parts (lower friction, lower wear)	- Higher cost than ruby	



Design Your Own Custom Stylus

The extensive **itpstyli** product line will address many of your application needs, but not all of them. As such, **itpstyli** has developed business and manufacturing processes to make it easy and affordable for you to design and receive your custom stylus.

Your design will fall into one of two categories: special or exotic. A special design is a unique configuration that utilizes standard components, such as M2 thread, titanium base, ceramic stem and a ruby ball. The dimensional requirements and combination of materials are what make it special.

An exotic design is one that has a component or feature that cannot be found in our catalog, such as a 0.2 mm ruby ball attached to a 7 mm stem and base.

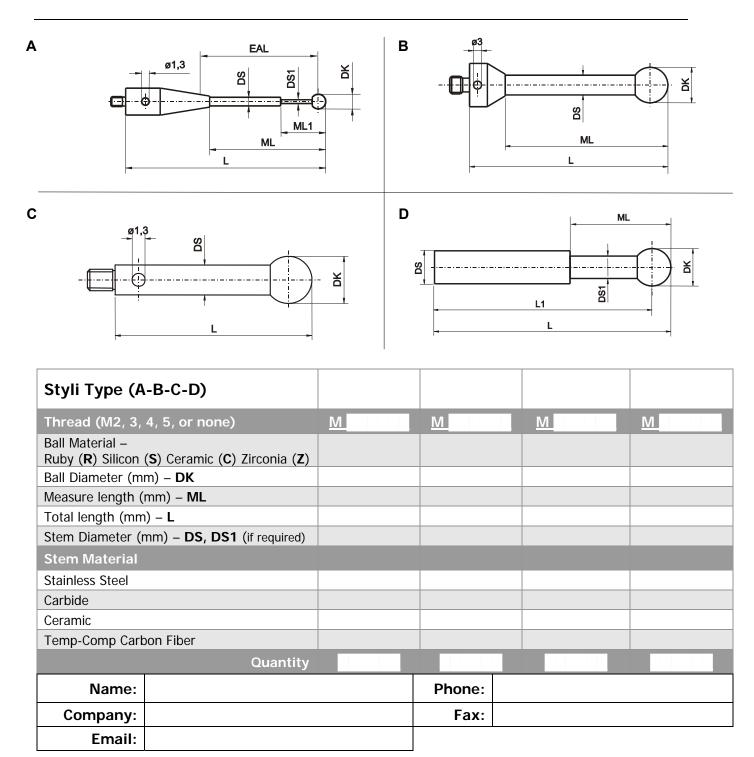
Custom styli cost and turnaround time:

- > Special styli will ship within 72 hours from receipt of order, and your cost will be reasonably similar to that of the closest item that we offer in our standard line.
- Exotic styli, which require more time to estimate manufacturing cost and delivery time, will be quoted within 48 hours.

THREAD SIZE GUIDE FOR PROBE HEADS

M2	M3	M4		M5	M6
MH20i	MIP	CYCLONE	MP16	LEITZ TRAX	FARO
P1-5A	SP25	CP1	MP18	DT	
P1-5BS	SP25M	DEA TF8	MP700	LSP-X3	
TP2	TESA	LP2	MP700E	LSP-X5	
TP20	TESASTAR	LP2DD	OMP40	RST-P	
TP200	TP1	LP2H	RMP60	SiP-3D	
TP200B	TP1SM	MP1	RP1	SP2	
TP200 NI	TP-50	MP3	RP1DD	SP2-1	
	TP6	MP4	RP2	SP80	
	TP6A	MP6	RP2DD	ST2	
	TPES	MP7	RP3	ST3	
	VAST XXT	MP8	SP600	UNIVERSAL 3D	
		MP9	SP600M	VAST GOLD	
		MP10	SP620	VAST	
				NAVIGATOR	
		MP10E	TP7	VAST XT	
		MP11	TP7M	ZEISS	
		MP12	TP800		
		MP15	TS27R		

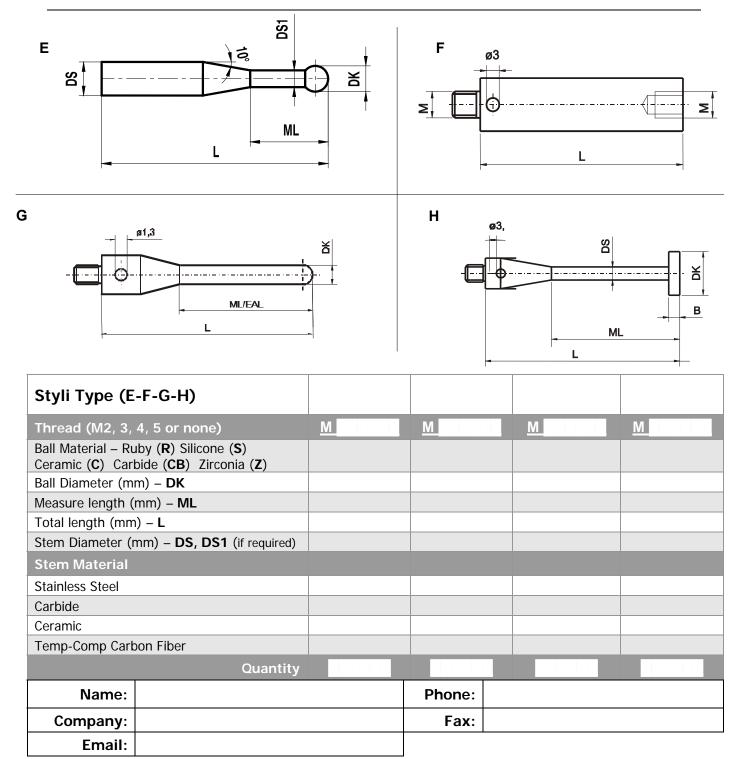




RETURN FAX 314-432-3107

You may also request a quote at itpstyli.com by following the link to Design Your Own.





RETURN FAX 314-432-3107

You may also request a quote at itpstyli.com by following the link to Design Your Own.



Order Form

Please copy, complete and return via fax or mail.

BILL	то:	S	HIP TO:	
Name	:	N	ame:	
Comp	any:	С	ompany:	
Addre	SS:	А	ddress:	
Addre	ss:	А	ddress:	
City, S	State Zip:	С	ity, State Zip:	
Phone	,.	P	hone:	
Fax:	E-mail:	<u> </u>	ax:	
	P.O. Number (required			
	itp Item Number	Quantity	Cost Each	Total
Sele	ct Shipping Charge: Surface \$9.00 S	econd Day Air	: \$19.00 Next D	ay: \$33.00
	Credit Cards Accepted - Please call i would like to use MasterCard or Visa		Sub-total	
			Тах	
			Shipping	
	RETURN FAX 314-432-310	07	TOTAL	



Quick Reference Conversion Chart

TO CONVERT inch TO mm:

MULTIPLY INCHES by 25.4

TO CONVERT **mm TO inch**:

MULTIPLY mm by 0.03937 OR DIVIDE mm BY 25.4

inch	inch	mm
		mm 0.397
1/64	0.016	
1/32	0.031	0.794
3/64	0.047	1.191
1/16	0.063	1.588
5/64	0.078	1.984
3/32	0.094	2.381
7/64	0.109	2.778
1/8	0.125	3.175
9/64	0.141	3.572
5/32	0.156	3.969
11/64	0.172	4.366
3/16	0.188	4.763
13/64	0.203	5.159
7/32	0.219	5.556
15/64	0.234	5.953
1/4	0.250	6.35
1/4 17/64	0.250 0.266	6.35 6.747
17/64	0.266	6.747
17/64 9/32	0.266 0.281	6.747 7.144
17/64 9/32 19/64	0.266 0.281 0.297	6.747 7.144 7.541
17/64 9/32 19/64 5/16	0.266 0.281 0.297 0.313	6.747 7.144 7.541 7.938
17/64 9/32 19/64 5/16 21/64	0.266 0.281 0.297 0.313 0.328	6.747 7.144 7.541 7.938 8.334
17/64 9/32 19/64 5/16 21/64 11/32	0.266 0.281 0.297 0.313 0.328 0.344	6.747 7.144 7.541 7.938 8.334 8.731
17/64 9/32 19/64 5/16 21/64 11/32 23/64	0.266 0.281 0.297 0.313 0.328 0.344 0.359	6.747 7.144 7.541 7.938 8.334 8.731 9.128
17/64 9/32 19/64 5/16 21/64 11/32 23/64 3/8	0.266 0.281 0.297 0.313 0.328 0.344 0.359 0.375	6.747 7.144 7.541 7.938 8.334 8.731 9.128 9.525
17/64 9/32 19/64 5/16 21/64 11/32 23/64 3/8 25/64	0.266 0.281 0.297 0.313 0.328 0.344 0.359 0.375	6.747 7.144 7.541 7.938 8.334 8.731 9.128 9.525 9.922
17/64 9/32 19/64 5/16 21/64 11/32 23/64 3/8 25/64 13/32	0.266 0.281 0.297 0.313 0.328 0.344 0.359 0.375 0.391 0.406	6.747 7.144 7.541 7.938 8.334 8.731 9.128 9.525 9.922 10.319
17/64 9/32 19/64 5/16 21/64 11/32 23/64 3/8 25/64 13/32 27/64	0.266 0.281 0.297 0.313 0.328 0.344 0.359 0.375 0.391 0.406 0.422	6.747 7.144 7.541 7.938 8.334 8.731 9.128 9.525 9.922 10.319 10.716
17/64 9/32 19/64 5/16 21/64 11/32 23/64 3/8 25/64 13/32 27/64 7/16	0.266 0.281 0.297 0.313 0.328 0.344 0.359 0.375 0.391 0.406 0.422 0.438	6.747 7.144 7.541 7.938 8.334 8.731 9.128 9.525 9.922 10.319 10.716 11.113

inch	inch	mm
1/2	0.500	12.7
33/64	0.516	13.097
17/32	0.531	13.494
35/64	0.547	13.891
9/16	0.563	14.288
37/64	0.578	14.684
19/32	0.594	15.081
39/64	0.609	15.478
5/8	0.625	15.875
41/64	0.641	16.272
21/32	0.656	16.669
43/64	0.672	17.066
11/16	0.688	17.463
45/64	0.703	17.859
23/32	0.719	18.256
3/4	0.750	19.05
49/64	0.766	19.447
25/32	0.781	19.844
51/64	0.797	20.241
13/16	0.813	20.638
27/32	0.844	21.431
55/64	0.859	21.828
7/8	0.875	22.225
57/64	0.891	22.622
29/32	0.906	23.019
59/64	0.922	23.416
15/16	0.938	23.813
61/64	0.953	24.209
31/32	0.969	24.606
63/64	0.984	25.003
1	1 000	25.4

mm	inch
0.3	0.012
0.5	0.020
0.8	0.031
1.0	0.039
1.5	0.059
2.0	0.079
2.5	0.098
3.0	0.118
3.5	0.138
4.0	0.157
4.5	0.177
5.0	0.197
5.5	0.217
6.0	0.236
6.5	0.256
7.0	0.276
7.5	0.295
8.0	0.315
8.5	0.335
9.0	0.354
9.5	0.374
10.0	0.394
10.5	0.413
11.0	0.433
11.5	0.453
12.0	0.472
12.5	0.492
13.0	0.512
13.5	0.531
14.0	0.551
14.5	0.571



NOTES & COMMENTS	